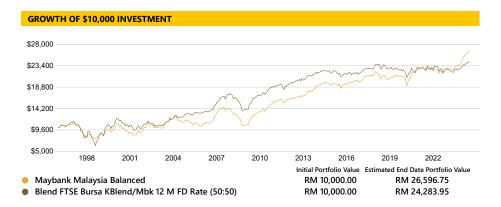
MAYBANK MALAYSIA BALANCED

All data as at 2024-07-31 **Asset Codes:** MYU0100A1722

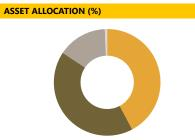
INVESTMENT OBJECTIVE AND STRATEGY

The Fund aims to provide a balance between income and long term capital appreciation. The Fund's strategy provides a careful selection between listed equities and listed/unlisted fixed income securities carrying a minimum short term credit rating of P2 or long term credit rating of A3 by RAM Rating Services Berhad (RAM) or equivalent rating by other rating agencies. Investment decisions will be made based on in-house research as well as prospectuses by the issuing companies.



ANNUAL COMPOUND RETURNS 20 15 10 3MO 6MO YTD 1YR 3YR 5YR 10YR INCEPTION Maybank Malaysia... 3.1 7.9 11.5 15.2 5.3 4.5 3.0 3.8 Blend FTSE Bursa... 1.9 4.4 6.6 7.1 2.9 1.4 0.9 3.2

2017 2018 2019 2020 2021 2022 2023 Maybank Malaysia. 2.3 8.5 -5.2 2.7 6.7 1.6 -1.8 6.2 Blend FTSE Bursa.. -0.9 6.3 -1.2 -1.52.7 -0.8 0.2



CALENDAR YEAR RETURNS

42.25
42.11
14.94
0.71

TOP 10 HOLDINGS (%)	
Cash and Cash Equivalents	14.94
Tenaga Nasional Bhd ORD	3.81
DRB-HICOM Bhd 4.85% 11-DEC-2026	3.63
MarketAxess Europe Ltd 5.32% 30-JUN-2031	3.55
Pahang State Agricultural Development Corp 4.11% 30-OCT-2025	3.26
Pengurusan Air SPV Bhd 3.9% 30-OCT-2029	2.99
CIMB Group Holdings Bhd ORD	2.87
Genting Malaysia Bhd ORD	2.61
Infracap Resources Sdn Bhd 4.4% 15-APR-2031	2.46
Malayan Banking Bhd ORD	2.45





Asset Management

		II S

Mixed Assets - Balanced	Asset Type
Mixed Asset MYR Bal - Malaysia	Lipper Classification
1994-09-19	Inception Date
Malaysian Ringgit	Fund Base Currency
RM 67,030,353.25	Total Net Asset Value Base Currency (All Share Classes)
Malaysian Ringgit	Share Class Currency
RM 67,030,353.25	Share Class Size
RM 0.85	NAV (All data as at 2024-07-31)
1.59%	Net Expense Ratio (All data as at 2023-09-30)
RM 1,000.00	Minimum Initial Investment
MYU0100A1722	ISIN
MAYBTFI MK Equity	Bloomberg Ticker

LIPPER LEADERS (OVERALL)*







Highest = $5 \cdot 4 \cdot 3 \cdot 2 \cdot 1$ = Lowest

* Lipper Leaders (Overall) - All Ratings as of 2024-07-31 - Ratings for Total Return reflect funds' historical total return performance relative to peers. Ratings for Consistent Return reflect funds' historical risk-adjusted returns relative to peers. Lipper ratings for Preservation are relative, rather than absolute. Ratings for Tax Efficiency reflect funds' historical ability to postpone taxable distributions. Ratings for Expense reflect funds' expense minimization relative to peers. Lipper Leader ratings DO NOT take into account the effects of sales charges. Ratings are based on an equal-weighted average of percentile ranks for each measure over 3-, 5-, and 10-year periods (if applicable). For more information please see the Disclaimer Page.

FUND MANAGEMENT

Fund Management Company

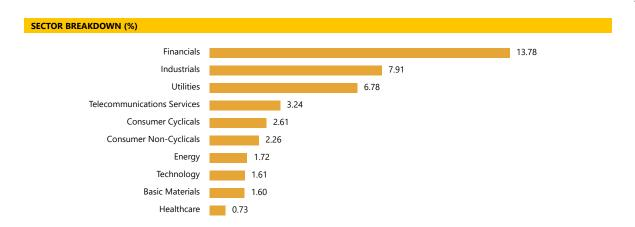
Name	Maybank Asset Management Sdn Bhd
Address	Level 12, Tower C, Dataran Maybank 1 Jalan Maarof KUALA LUMPUR 59000
Telephone	+603-22977888
Website	https://www.maybank-am.com.my/
Advisor Information	
Investment Advisor	N/A
External Investment Manager	N/A

MAYBANK MALAYSIA BALANCED

All data as at 2024-07-31



Asset Management



INCOME DISTRIBUTION HISTORY			
Date	Gross (sen)	Yield (%)	Total yield (%)
2023-09-26	1.93	2.56	2.56
2022-09-27	1.80	2.51	2.51
2021-09-28	2.02	2.58	2.58

CREDIT RATINGS AS AT 2024-07-31	
AAA	12.31 %
AA	19.39 %
A	9.86 %
В3	0.54 %

MAYBANK MALAYSIA BALANCED

All data as at 2024-07-31



Asset Management

Disclosures

The yield of the distributions are calculated based on the total dividend payout/ex-distribution NAV.

A Volatility Factor (VF) has been provided by Lipper. The VF means there is a possibility for the fund in generating an upside return or downside return around this VF. The Volatility Class (VC) is assigned by Lipper based on quintile ranks of VF for qualified funds. VF is subject to monthly revision and VC will be revised every six months. The fund's portfolio may have changed since this date and there is no guarantee that the fund will continue to have the same VF or VC in the future. Presently, only funds launched in the market for at least 36 months will display the VF and its VC.



Volatility Class	Volatility Banding	
Very Low	0 ≤ Volatility Factor ≤ 4.785	
Low	4.785 < Volatility Factor ≤ 8.795	
Moderate	8.795 < Volatility Factor ≤ 11.525	
High	11.525 < Volatility Factor ≤	
Very High	Volatility Factor more than 16.035	

The term "Maybank AM" used herein refers to Maybank Asset Management. This Fund Fact Sheet ("FFS") is for informational purpose only. You should seek your own financial advice from a licensed adviser before investing in this Fund. Maybank AM does not make any representations or warranties of any kind express or implied, about the completeness, accuracy, reliability, suitability or availability with respect to the information contained herein.

Investors are advised to read and understand the contents of the Prospectus/Information Memorandum and the Fund's Product Highlights Sheets ("PHS") before investing. The Prospectus/Information Memorandum and PHS are available at our nearest representative offices and investors have the right to request for a copy of the Prospectus/Information Memorandum and PHS. The Prospectus/Information Memorandum has been registered with the Securities Commission Malaysia who takes no responsibility for its contents.

You should be aware that investments in unit trust funds carry risks. An outline of the risks are contained in the Prospectus/Information Memorandum. Unit prices and income distribution, if any, may rise or fall. Past performance of a fund is not an indicative of future performance. Please consider the fees and charges involved before investing. Units will be issued upon receipt of completed application form accompanying the Prospectus/Information Memorandum and subject to terms and conditions therein.

In no event shall Maybank AM be liable for any loss or damages howsoever arising whether in contract, tort, negligence, strict liability or any other basis, including without limitation, direct or indirect, special, incidental, consequential or punitive damages arising i) from incompleteness, inaccuracy, unreliability, unsuitability or unavailability with respect to this FFS and/or reliance thereon; or ii) from reproduction or use of the information/copyright/trademark contained in the FFS.

SC's approval or authorisation, or the registration, lodgement or submission of the Prospectus/Information Memorandum does not amount to nor indicate that the SC has recommended or endorsed the Fund or the Fund Fact Sheet.