MAYBANK ASIA MIXED ASSETS-I SGD H

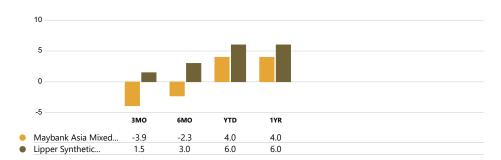
All data as at 2024-12-31 Asset Codes: MYU0100A5509

INVESTMENT OBJECTIVE AND STRATEGY

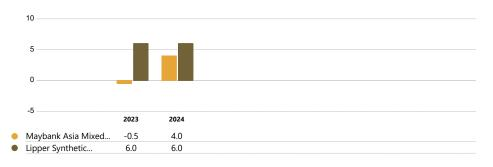
The Fund seeks to provide capital growth and income through investments in the Target Fund. The Fund seeks to achieve its investment objective by investing a minimum of 90% of its NAV into the Maybank Asian Growth and Income-I Fund Class I - USD (Target Fund). The Target Fund is a Singapore-authorised open-ended unit trust constituted in Singapore. The Fund will use Islamic derivatives such as Islamic currency forwards for hedging purposes to manage the currency risk of the Funds investments and the classes not denominated in MYR.



ANNUAL COMPOUND RETURNS



CALENDAR YEAR RETURNS



ASSET ALLOCATION (%)

| Maybank Asian Growth and Income-I I USD | 99.91 |
|---|-------|
| Cash and Cash Equivalents | 0.09 |

| (TARGET FUND) TOP 10 HOLDINGS (%) | | |
|---|------|--|
| USD Cash | 5.84 | |
| SPDR Gold Shares | 4.04 | |
| CIMB Islamic Bank Bhd Time/Term Deposit | 2.98 | |
| NBK Captial Time and term deposites | 2.86 | |
| DP World Salaam 6% 01-JAN-4000 | 2.63 | |
| Alinma Tier 1 Sukuk Limited 6.5% | 2.40 | |
| SAIB Tier 1 Sukuk Limited 6.375% | 2.33 | |
| Malayan Banking Bhd Time/Term Deposit | 2.29 | |
| QIB Sukuk Ltd 4.485% 17-SEP-2029 | 2.28 | |
| MAF Sukuk Ltd 5% 01-JUN-2033 | 2.26 | |

DISCLAIMER: This document contains key information you should know about Maybank Asia Mixed Assets-I SGD H. You can find more details in the fund's prospectus/information memorandum on our website https://www.maybank-am.com.my.

Before you invest in any fund, consider how the fund would work with your other investments and your tolerance for risk.



Asset Management

FUND DETAILS

| Asset Type | Mixed Assets |
|---|---------------------------------|
| Lipper Classification | - Mixed Asset MYR Bal Global |
| Inception Date | 2022-08-25 |
| Feeder Fund Base Currency | Malaysian Ringgit |
| Total Net Asset Value Base Currency (All Share Classes) | RM 158,084,355.99 |
| Share Class Currency | Singapore Dollar |
| Share Class Size | \$2,946,578.85 |
| Target Fund Base Currency | US Dollar |
| Target Fund Total Net Asset Value Base Currency (All Share Classes) | \$93,190,059.56 |
| NAV (All data as at 2024-12-31) | \$0.97 |
| Net Expense Ratio (All data as at 2023-11-30) | 1.27% |
| Minimum Initial Investment | \$1,000.00 |
| ISIN | MYU0100A5509 |
| Bloomberg Ticker | MANJHGI MK |

LIPPER LEADERS (OVERALL)*

Not Available

FUND MANAGEMENT

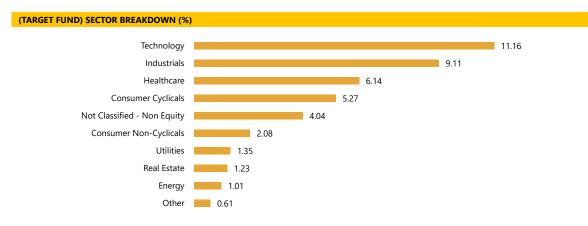
| Fund Management Company | | | |
|---|---|--|--|
| Name | Maybank Asset Management Sdn Bhd | | |
| Address | Level 12, Tower C, Dataran Maybank 1 Jalan Maarof KUALA LUMPUR 59000 | | |
| Telephone | +603-22977888 | | |
| Website | https://www.maybank-am.com.my/ | | |
| Advisor Information Investment Advisor | N/A | | |
| External Investment Manager | N/A | | |

MAYBANK ASIA MIXED ASSETS-I SGD H

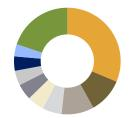
All data as at 2024-12-31



Asset Management



(TARGET FUND) GEOGRAPHIC BREAKDOWN (%)



| (TARGET FUNL | D) CHARACTERIS | lics | | | |
|-----------------------------|----------------|-----------|-----------------|--|--|
| Average Rating | | | BBB | | |
| INCOME DISTRIBUTION HISTORY | | | | | |
| Date | Gross (sen) | Yield (%) | Total yield (%) | | |
| 2024-11-26 | 4.50 | 4.67 | 4.67 | | |

| Cayman Islands | 31.32 |
|------------------------------------|-------|
| Malaysia | 10.57 |
| China | 9.86 |
| Singapore | 5.79 |
| • Korea | 5.16 |
| India | 4.88 |
| Australia | 4.48 |
| • Taiwan | 4.35 |
| • Indonesia | 3.70 |
| • Other | 19.89 |
| | |

MAYBANK ASIA MIXED ASSETS-I SGD H

All data as at 2024-12-31



Disclosures

The yield of the distributions are calculated based on the total dividend payout/ex-distribution NAV.

The term "Maybank AM" used herein refers to Maybank Asset Management. This Fund Fact Sheet ("FFS") is for informational purpose only. You should seek your own financial advice from a licensed adviser before investing in this Fund. Maybank AM does not make any representations or warranties of any kind express or implied, about the completeness, accuracy, reliability, suitability or availability with respect to the information contained herein.

Investors are advised to read and understand the contents of the Prospectus/Information Memorandum and the Fund's Product Highlights Sheets ("PHS") before investing. The Prospectus/Information Memorandum and PHS are available at our nearest representative offices and investors have the right to request for a copy of the Prospectus/Information Memorandum and PHS. The Prospectus/Information Memorandum has been registered with the Securities Commission Malaysia who takes no responsibility for its contents.

You should be aware that investments in unit trust funds carry risks. An outline of the risks are contained in the Prospectus/ Information Memorandum. Unit prices and income distribution, if any, may rise or fall. Past performance of a fund is not an indicative of future performance. Please consider the fees and charges involved before investing. Units will be issued upon receipt of completed application form accompanying the Prospectus/Information Memorandum and subject to terms and conditions therein.

In no event shall Maybank AM be liable for any loss or damages howsoever arising whether in contract, tort, negligence, strict liability or any other basis, including without limitation, direct or indirect, special, incidental, consequential or punitive damages arising i) from incompleteness, inaccuracy, unreliability, unsuitability or unavailability with respect to this FFS and/or reliance thereon; or ii) from reproduction or use of the information/copyright/trademark contained in the FFS.

SC's approval or authorisation, or the registration, lodgement or submission of the Prospectus/Information Memorandum does not amount to nor indicate that the SC has recommended or endorsed the Fund or the Fund Fact Sheet.