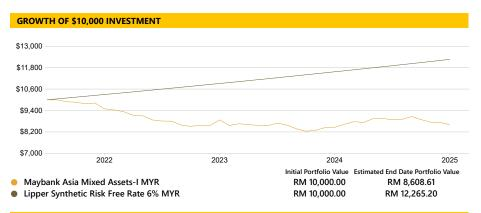
MAYBANK ASIA MIXED ASSETS-I MYR

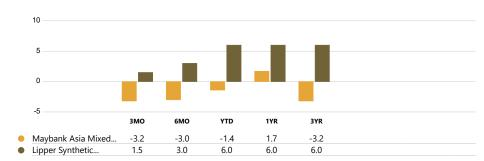
All data as at 2025-01-31 Asset Codes: MYU0100A1664

INVESTMENT OBJECTIVE AND STRATEGY

The Fund seeks to provide capital growth and income through investments in the Target Fund. The Fund seeks to achieve its investment objective by investing a minimum of 90% of its NAV into the Maybank Asian Growth and Income-I Fund Class I - USD (Target Fund). The Target Fund is a Singapore-authorised open-ended unit trust constituted in Singapore. The Fund will use Islamic derivatives such as Islamic currency forwards for hedging purposes to manage the currency risk of the Funds investments and the classes not denominated in MYR.

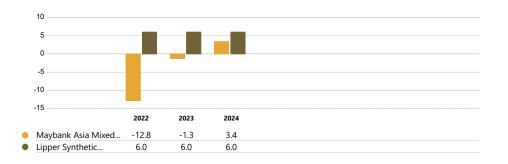


ANNUAL COMPOUND RETURNS



CALENDAR YEAR RETURNS

T ALLOCATION (



ASSET ALLOCATION (%)	
Maybank Asian Growth and Income-I I USD	100.43
Cash and Cash Equivalents	-0.43

(TARGET FUND) TOP 10 HOLDINGS (%)	
Ishares Physical Metals PLC	4.29
SPDR Gold Shares	4.21
USD Cash	3.40
NBK Captial Time and term deposites	2.79
DP World Salaam 6% 01-JAN-4000	2.51
Alinma Tier 1 Sukuk Limited 6.5%	2.33
SAIB Tier 1 Sukuk Limited 6.375%	2.27
QIB Sukuk Ltd 4.485% 17-SEP-2029	2.22
MAF Sukuk Ltd 5% 01-JUN-2033	2.19
KFH Sukuk Co 5.376% 14-JAN-2030	2.02

DISCLAIMER:This document contains key information you should know about Maybank Asia Mixed Assets-I MYR. You can find more details in the fund's prospectus/information memorandum on our website https://www.maybank-am.com.my. Before you invest in any fund, consider how the fund would work with your other investments and your tolerance for risk.



Asset Management

FUND DETAILS

Asset Type	Mixed Assets
Lipper Classification	Mixed Asset MYR Bal - Global
Inception Date	2021-08-16
Feeder Fund Base Currency	Malaysian Ringgit
Total Net Asset Value Base Currency (All Share Classes)	RM 150,743,147.99
Share Class Currency	Malaysian Ringgit
Share Class Size	RM 136,798,194.45
Target Fund Base Currency	US Dollar
Target Fund Total Net Asset Value Base Currency (All Share Classes)	\$92,050,722.16
NAV (All data as at 2025-01-31)	RM 0.80
Net Expense Ratio (All data as at 2024-11-30)	1.28%
Minimum Initial Investment	RM 1,000.00
ISIN	MYU0100A1664
Bloomberg Ticker	MBAMAMA MK

LIPPER LEADERS (OVERALL)*





Highest = $5 \cdot 4 \cdot 3 \cdot 2 \cdot 1$ = Lowest

* Lipper Leaders (Overall) - All Ratings as of 2025-01-31 - Ratings for Total Return reflect funds' historical total return performance relative to peers. Ratings for Consistent Return reflect funds' historical risk-adjusted returns relative to peers. Lipper ratings for Preservation are relative, rather than absolute. Ratings for Tax Efficiency reflect funds' historical ability to postpone taxable distributions. Ratings for Expense reflect funds' expense minimization relative to peers. Lipper Leader ratings DO NOT take into account the effects of sales charges. Ratings are based on an equalweighted average of percentile ranks for each measure over 3-, 5-, and 10year periods (if applicable). For more information please see the Disclaimer Page.

FUND MANAGEMENT

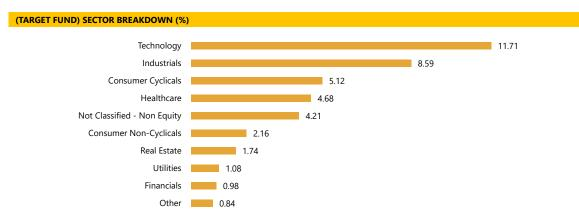
Name	Maybank Asset Management Sdn Bhd
Address	Level 12, Tower C, Dataran Maybank 1 Jalan Maarof KUALA LUMPUR 59000
Telephone	+603-22977888
Website	https://www.maybank-am.com.my/
Advisor Information	N/A
External Investment Manager	N/A

MAYBANK ASIA MIXED ASSETS-I MYR

All data as at 2025-01-31



Asset Management



(TARGET FUND) GEOGRAPHIC BREAKDOWN (%)



Cayman Islands	31.93
Malaysia	12.65
China	8.85
United States	6.60
• Korea	5.56
Taiwan	4.78
India	4.01
Australia	3.97
 Indonesia 	3.65
• Other	18.01

(TARGET FUND) CHARACTERISTICS Average Rating BBB **INCOME DISTRIBUTION HISTORY** Date Gross (sen) Yield (%) Total yield (%) 2.50 2024-11-26 3.09 3.47 0.36 2024-02-26 0.30 3.47 2023-06-02 1.70 2.07 2.07 2022-09-13 1.79 2.09 2.09

DISCLAIMER:This document contains key information you should know about Maybank Asia Mixed Assets-I MYR. You can find more details in the fund's prospectus/information memorandum on our website https://www.maybank-am.com.my. Before you invest in any fund, consider how the fund would work with your other investments and your tolerance for risk.

MAYBANK ASIA MIXED ASSETS-I MYR

All data as at 2025-01-31



Disclosures

The yield of the distributions are calculated based on the total dividend payout/ex-distribution NAV.

A Volatility Factor (VF) has been provided by Lipper. The VF means there is a possibility for the fund in generating an upside return or downside return around this VF. The Volatility Class (VC) is assigned by Lipper based on quintile ranks of VF for qualified funds. VF is subject to monthly revision and VC will be revised every six months. The fund's portfolio may have changed since this date and there is no guarantee that the fund will continue to have the same VF or VC in the future. Presently, only funds launched in the market for at least 36 months will display the VF and its VC.

rear	Volatility Class	Volatility Banding
olatility 5.49	49 Very Low	$0 \leq Volatility Factor \leq 4.85$
Low.		4.85 < Volatility Factor ≤ 9.085
an-25	Moderate	9.085 < Volatility Factor \leq 12.01
	High	12.01 < Volatility Factor \leq
	Very High	Volatility Factor more than 16.245

The term "Maybank AM" used herein refers to Maybank Asset Management. This Fund Fact Sheet ("FFS") is for informational purpose only. You should seek your own financial advice from a licensed adviser before investing in this Fund. Maybank AM does not make any representations or warranties of any kind express or implied, about the completeness, accuracy, reliability, suitability or availability with respect to the information contained herein.

Investors are advised to read and understand the contents of the Prospectus/Information Memorandum and the Fund's Product Highlights Sheets ("PHS") before investing. The Prospectus/Information Memorandum and PHS are available at our nearest representative offices and investors have the right to request for a copy of the Prospectus/Information Memorandum and PHS. The Prospectus/Information Memorandum has been registered with the Securities Commission Malaysia who takes no responsibility for its contents.

You should be aware that investments in unit trust funds carry risks. An outline of the risks are contained in the Prospectus/ Information Memorandum. Unit prices and income distribution, if any, may rise or fall. Past performance of a fund is not an indicative of future performance. Please consider the fees and charges involved before investing. Units will be issued upon receipt of completed application form accompanying the Prospectus/Information Memorandum and subject to terms and conditions therein.

In no event shall Maybank AM be liable for any loss or damages howsoever arising whether in contract, tort, negligence, strict liability or any other basis, including without limitation, direct or indirect, special, incidental, consequential or punitive damages arising i) from incompleteness, inaccuracy, unreliability, unsuitability or unavailability with respect to this FFS and/or reliance thereon; or ii) from reproduction or use of the information/copyright/trademark contained in the FFS.

SC's approval or authorisation, or the registration, lodgement or submission of the Prospectus/Information Memorandum does not amount to nor indicate that the SC has recommended or endorsed the Fund or the Fund Fact Sheet.