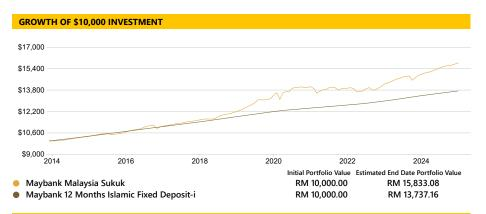
MAYBANK MALAYSIA SUKUK

All data as at 2025-01-31 Asset Codes: MYU0100A1474

INVESTMENT OBJECTIVE AND STRATEGY

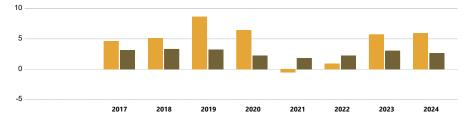
The Fund aims to provide investors with annual income through investing in a portfolio of sukuk. To achieve the Fund's objective, the Fund will invest between 70% - 98% of its NAV in a portfolio of Ringgit Malaysia denominated sukuk issued and/or offered in Malaysia with a minimum sukuk rating of AA- by RAM or equivalent rating by MARC. However, if any of the sukuk held in the Fund has been downgraded to a rating of BBB+ or lower by RAM or equivalent rating by MARC, the Manager may choose to dispose the sukuk as soon as practicable.



ANNUAL COMPOUND RETURNS

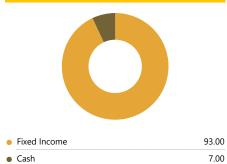


CALENDAR YEAR RETURNS



| | | 2017 | 2018 | 2019 | 2020 | 2021 | 2022 | 2023 | 2024 |
|---|------------------------|------|------|------|------|------|------|------|------|
| • | Maybank Malaysia Sukuk | 4.6 | 5.1 | 8.6 | 6.4 | -0.5 | 0.9 | 5.7 | 5.9 |
| | Maybank 12 Months | 3.1 | 3.3 | 3.2 | 2.2 | 1.8 | 2.2 | 3.0 | 2.6 |
| | | | | | | | | | |

ASSET ALLOCATION (%)



| TOP 5 HOLDINGS (%) | |
|--|------|
| Cash and Cash Equivalents | 7.00 |
| Country Garden Real Estate Sdn Bhd 5.25% 27-MAR-2025 | 4.04 |
| Tanjung Bin Energy Sdn Bhd 6.2% 16-MAR-2032 | 3.56 |
| Malaysian Resources Corporation Bhd 4.25% 13-AUG-2027 | 3.37 |
| Konsortium Lebuhraya Utara-Timur (Kl) Sdn Bhd 4.75% 01-DEC-2028 | 2.68 |



Asset Management

FUND DETAILS

| Asset Type | Bond |
|--|-------------------|
| Lipper Classification | Bond MYR |
| Inception Date | 2014-01-08 |
| Fund Base Currency | Malaysian Ringgit |
| Total Net Asset Value Base Currency (All Share Classes) | RM 844,692,757.52 |
| Share Class Currency | Malaysian Ringgit |
| Share Class Size | RM 844,692,757.52 |
| NAV (All data as at 2025-01-31) | RM 1.08 |
| Net Expense Ratio (All data as at 2024-01-31) | 0.40% |
| Minimum Initial Investment | RM 1,000.00 |
| ISIN | MYU0100A1474 |
| Bloomberg Ticker | MBMYSUK MK |

LIPPER LEADERS (OVERALL)*







Highest = 5 • 4 • 3 • 2 • 1 = Lowest

* Lipper Leaders (Overall) - All Ratings as of 2025-01-31 - Ratings for Total Return reflect funds' historical total return performance relative to peers. Ratings for Consistent Return reflect funds' historical risk-adjusted returns relative to peers. Lipper ratings for Preservation are relative, rather than absolute. Ratings for Tax Efficiency reflect funds' historical ability to postpone taxable distributions. Ratings for Expense reflect funds' expense minimization relative to peers. Lipper Leader ratings DO NOT take into account the effects of sales charges. Ratings are based on an equalweighted average of percentile ranks for each measure over 3-, 5-, and 10year periods (if applicable). For more information please see the Disclaimer Page.

FUND MANAGEMENT

| Fund Management Company | | | |
|--------------------------------|---|--|--|
| Name | Maybank Asset Management Sdn Bhd | | |
| Address | Level 12, Tower C, Dataran Maybank 1 Jalan Maarof KUALA LUMPUR 59000 | | |
| Telephone | +603-22977888 | | |
| Website | https://www.maybank-am.com.my/ | | |
| Advisor Information | N/A | | |
| External Investment Manager | Maybank Islamic Asset Management Sdn Bhd | | |

DISCLAIMER: This document contains key information you should know about Maybank Malaysia Sukuk. You can find more details in the fund's prospectus/information memorandum on our website https://www.maybank-am.com.my.

Before you invest in any fund, consider how the fund would work with your other investments and your tolerance for risk.

MAYBANK MALAYSIA SUKUK

All data as at 2025-01-31

SECTOR BREAKDOWN (%)

Not Available

| INCOME DISTRIBUTION HISTORY | | | | |
|-----------------------------|-------------|-----------|-----------------|--|
| Date | Gross (sen) | Yield (%) | Total yield (%) | |
| 2025-01-24 | 2.15 | 2.00 | 2.00 | |
| 2024-07-26 | 1.60 | 1.49 | 2.84 | |
| 2023-07-26 | 1.40 | 1.33 | 3.00 | |
| 2022-07-27 | 1.40 | 1.37 | 2.84 | |
| 2021-07-28 | 2.00 | 1.89 | 3.78 | |

| CREDIT RATINGS AS AT 202 | 5-01-31 |
|--------------------------|---------|
| AAA | 19.18 % |
| AA | 64.78 % |
| B3 | 6.85 % |
| NR | 2.19 % |

100.00

Maybank

Asset Management

MAYBANK MALAYSIA SUKUK

All data as at 2025-01-31

Disclosures

Maybank Asset Management

The yield of the distributions are calculated based on the total dividend payout/ex-distribution NAV.

A Volatility Factor (VF) has been provided by Lipper. The VF means there is a possibility for the fund in generating an upside return or downside return around this VF. The Volatility Class (VC) is assigned by Lipper based on quintile ranks of VF for qualified funds. VF is subject to monthly revision and VC will be revised every six months. The fund's portfolio may have changed since this date and there is no guarantee that the fund will continue to have the same VF or VC in the future. Presently, only funds launched in the market for at least 36 months will display the VF and its VC.

| 2.0 | Volatility Class | Volatility Banding | | |
|---------|------------------|---|--|--|
| 2.59 | Very Low | $0 \le Volatility Factor \le 4.85$ | | |
| ery Low | Low | 4.85 < Volatility Factor \leq 9.085 9.085 < Volatility Factor \leq 12.01 | | |
| -25 | Moderate | | | |
| | High | 12.01 < Volatility Factor ≤ | | |
| | Very High | Volatility Factor more than 16.245 | | |

The term "Maybank AM" used herein refers to Maybank Asset Management. This Fund Fact Sheet ("FFS") is for informational purpose only. You should seek your own financial advice from a licensed adviser before investing in this Fund. Maybank AM does not make any representations or warranties of any kind express or implied, about the completeness, accuracy, reliability, suitability or availability with respect to the information contained herein.

Investors are advised to read and understand the contents of the Prospectus/Information Memorandum and the Fund's Product Highlights Sheets ("PHS") before investing. The Prospectus/Information Memorandum and PHS are available at our nearest representative offices and investors have the right to request for a copy of the Prospectus/Information Memorandum and PHS. The Prospectus/Information Memorandum has been registered with the Securities Commission Malaysia who takes no responsibility for its contents.

You should be aware that investments in unit trust funds carry risks. An outline of the risks are contained in the Prospectus/ Information Memorandum. Unit prices and income distribution, if any, may rise or fall. Past performance of a fund is not an indicative of future performance. Please consider the fees and charges involved before investing. Units will be issued upon receipt of completed application form accompanying the Prospectus/Information Memorandum and subject to terms and conditions therein.

In no event shall Maybank AM be liable for any loss or damages howsoever arising whether in contract, tort, negligence, strict liability or any other basis, including without limitation, direct or indirect, special, incidental, consequential or punitive damages arising i) from incompleteness, inaccuracy, unreliability, unsuitability or unavailability with respect to this FFS and/or reliance thereon; or ii) from reproduction or use of the information/copyright/trademark contained in the FFS.

SC's approval or authorisation, or the registration, lodgement or submission of the Prospectus/Information Memorandum does not amount to nor indicate that the SC has recommended or endorsed the Fund or the Fund Fact Sheet.