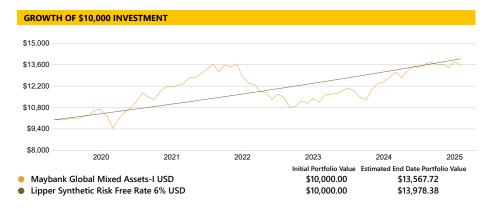
MAYBANK GLOBAL MIXED ASSETS-I USD

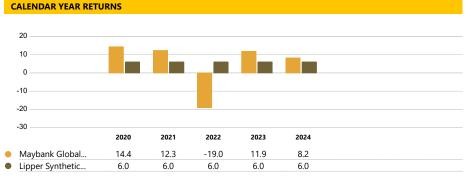
All data as at 2025-02-28 Asset Codes: MYU0100A1391

INVESTMENT OBJECTIVE AND STRATEGY

The Fund seeks to achieve a target net return of 6% per annum in USD terms over Medium to Long Term. The Fund invests, directly or indirectly, in global Shariah-compliant equities (including Shariah-compliant American Depositary Receipts and Shariah-compliant Global Depositary Receipts), global Shariah-compliant equity related securities (including Shariah-compliant warrants), global fixed and floating rate sukuk issued by governments, government agencies, supra-nationals and companies, Islamic money market instruments and Islamic deposits.



ANNUAL COMPOUND RETURNS 10 3YR 5YR Maybank Global... -0.6 1.2 5.9 3.1 5.8 Lipper Synthetic... 2.9 6.0 6.0



ASSET ALLOCATION (%)

72.72
21.56
1.17
4.55

TOP 10 HOLDINGS (%)	
Microsoft Corp ORD	4.69
Ishares Physical Metals PLC	4.52
NVIDIA Corp ORD	3.79
Apple Inc ORD	3.47
iShares MSCI EM Islamic UCITS ETF USD (Dist)	3.08
Alphabet Inc Class A ORD	2.89
Amazon.com Inc ORD	2.79
Meta Platforms Inc ORD	2.20
SAP SE ORD	2.12
Procter & Gamble Co ORD	2.00





Asset Management

FUND DETAILS

Asset Type	Mixed Assets - Balanced
Lipper Classification	Mixed Asset USD Flex - Global
Inception Date	2019-06-17
Fund Base Currency	US Dollar
Total Net Asset Value Base Currency (All Share Classes)	\$153,237,584.36
Share Class Currency	US Dollar
Share Class Size	\$7,241,165.67
NAV (All data as at 2025-02-28)	\$1.27
Net Expense Ratio (All data as at 2024-10-31)	1.88%
Minimum Initial Investment	\$1,000.00
ISIN	MYU0100A1391
Bloomberg Ticker	MGMAIUS MK

LIPPER LEADERS (OVERALL)*





Return





 $Highest = 5 \cdot 4 \cdot 3 \cdot 2 \cdot 1 = Lowest$

* Lipper Leaders (Overall) - All Ratings as of 2025-02-28 - Ratings for Total Return reflect funds' historical total return performance relative to peers. Ratings for Consistent Return reflect funds' historical risk-adjusted returns relative to peers. Lipper ratings for Preservation are relative, rather than absolute. Ratings for Tax Efficiency reflect funds' historical ability to postpone taxable distributions. Ratings for Expense reflect funds' expense minimization relative to peers. Lipper Leader ratings DO NOT take into account the effects of sales charges. Ratings are based on an equalweighted average of percentile ranks for each measure over 3-, 5-, and 10year periods (if applicable). For more information please see the Disclaimer Page.

FUND MANAGEMENT

Fund Management Company

Name	Maybank Asset Management Sun Bhu
Address	Level 12, Tower C, Dataran Maybank 1 Jalan Maarof KUALA LUMPUR 59000
Telephone	+603-22977888
Website	https://www.maybank-am.com.my/
Advisor Information	
Investment Advisor	Schroder Investment Management (Singapore) Ltd
External Investment	Maybank Islamic Asset
Manager	Management Sdn Bhd

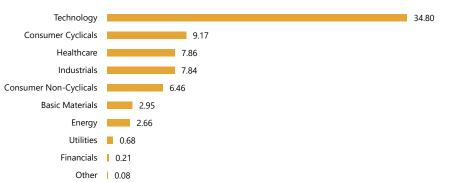
MAYBANK GLOBAL MIXED ASSETS-I USD

All data as at 2025-02-28



Asset Management

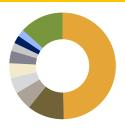
SECTOR BREAKDOWN (%)



INCOME DISTRIBUTION HISTORY				
Date	Gross (sen)	Yield (%)	Total yield (%)	
2024-10-25	1.00	0.79	0.79	
2023-10-27	2.00	1.89	1.89	
2021-10-27	0.95	0.73	0.73	
2020-09-29	4.00	3.62	3.62	

CREDIT RATINGS AS AT 2025-02-28
A 10.4 %
BBB 11.16 %

GEOGRAPHIC BREAKDOWN (%)



United States	49.64
Cayman Islands	11.20
Malaysia	5.67
Indonesia	4.78
Ireland	4.52
United Kingdom	3.81
Switzerland	2.47
Germany	2.42
Taiwan	2.13
• Other	13.37

MAYBANK GLOBAL MIXED ASSETS-I USD

All data as at 2025-02-28



Asset Management

Disclosures

The yield of the distributions are calculated based on the total dividend payout/ex-distribution NAV.

A Volatility Factor (VF) has been provided by Lipper. The VF means there is a possibility for the fund in generating an upside return or downside return around this VF. The Volatility Class (VC) is assigned by Lipper based on quintile ranks of VF for qualified funds. VF is subject to monthly revision and VC will be revised every six months. The fund's portfolio may have changed since this date and there is no guarantee that the fund will continue to have the same VF or VC in the future. Presently, only funds launched in the market for at least 36 months will display the VF and its VC.



/olatility Class Volatility Banding		
Very Low	0 ≤ Volatility Factor ≤ 4.915	
Low	4.915 < Volatility Factor ≤ 9.075	
Moderate	9.075 < Volatility Factor ≤ 11.955	
High	11.955 < Volatility Factor ≤	
Very High	Volatility Factor more than 16.355	

The term "Maybank AM" used herein refers to Maybank Asset Management. This Fund Fact Sheet ("FFS") is for informational purpose only. You should seek your own financial advice from a licensed adviser before investing in this Fund. Maybank AM does not make any representations or warranties of any kind express or implied, about the completeness, accuracy, reliability, suitability or availability with respect to the information contained herein.

Investors are advised to read and understand the contents of the Prospectus/Information Memorandum and the Fund's Product Highlights Sheets ("PHS") before investing. The Prospectus/Information Memorandum and PHS are available at our nearest representative offices and investors have the right to request for a copy of the Prospectus/Information Memorandum and PHS. The Prospectus/Information Memorandum has been registered with the Securities Commission Malaysia who takes no responsibility for its contents.

You should be aware that investments in unit trust funds carry risks. An outline of the risks are contained in the Prospectus/Information Memorandum. Unit prices and income distribution, if any, may rise or fall. Past performance of a fund is not an indicative of future performance. Please consider the fees and charges involved before investing. Units will be issued upon receipt of completed application form accompanying the Prospectus/Information Memorandum and subject to terms and conditions therein.

In no event shall Maybank AM be liable for any loss or damages howsoever arising whether in contract, tort, negligence, strict liability or any other basis, including without limitation, direct or indirect, special, incidental, consequential or punitive damages arising i) from incompleteness, inaccuracy, unreliability, unsuitability or unavailability with respect to this FFS and/or reliance thereon; or ii) from reproduction or use of the information/copyright/trademark contained in the FFS.

SC's approval or authorisation, or the registration, lodgement or submission of the Prospectus/Information Memorandum does not amount to nor indicate that the SC has recommended or endorsed the Fund or the Fund Fact Sheet.